


SCREW FIXED ACCESS PANELS (FRSF)





Trafalgar has the most extensive range of access panels available:

Small Sizes | Large Sizes | Custom Sizes

Tileable | Security | Acoustic | Fire Rated

Stainless Steel | Upward Opening | MDF

Touch Latch | Customwood | Service Shaft

Screw Fixed Access Panels (FRSF)

Product Overview

Trafalgar Fire Rated Screw Fixed Access Panels are manufactured in Australia and have been designed for use where very high fire ratings are required for access into wall and ceiling openings. They feature simple and reliable screw fixings which provide the added benefit of increased security. Trafalgar FRSF panels have been fire tested to Australian Standard AS1530.4 and have attained fire ratings up to four hours.



Attained fire ratings up to 4 hours.

Trafalgar Fire Rated Screw Fixed Access Panels are available with fire ratings of two or four hours. When installed they sit flush with the wall leaving a neat opening around the perimeter.

It is easier to design and order standard sizes as these are readily available and competitively priced.

However, other sizes can be manufactured to order.

Access panels are typically installed during construction, but they can also be retro-fitted when additional access is required.

Trafalgar specialise in manufacturing large CUSTOM SIZE access panels

with varying hinge and lock options to meet architectural specifications.

Screw Fixed Access Panels (FRSF)

Technical **Specifications**

PRODUCT DESCRIPTION

FIRE RATING 2 Hour -/120/120

4 Hour -/240/120

Door Panel Paint grade Trafalgar panel

incorporating Maxilite high performance fire rated board.

Frame Fully welded, fully primed steel.

Cut-Out Size Cut out a hole in the fire rated wall the

same size as the access panel. For example, a 450x450 access panel will

have a 450x450 cut out.

Frame Types Flanged Edge (FE) or Wet Wall (WW)

Fixing Screw fixed using re-usable screw

fixings which are an integral part of


the product design.

Also Available Trafalgar can custom manufacture to


taccess.com.au

meet your specifications.

Trafalgar also supply a comprehensive range of metal, acoustic, customwood, security and speciality access panels.



Wet Wall Frame (Set bead for plastering in)



Flanged Edge Frame (Architrave / picture frame)

1800 888 714

Screw Fixed Access Panels (FRSF)





2 HOUR FRSF PANELS

- For use in fire rated walls, ceilings and service shafts.
- Screw fixed using re-usable screw fixings.
- Added benefit of increased security.

2 HOUR FIRE RATED SCREW FIXED ACCESS PANELS					
Code	Size (mm)	Panel	Fire Rating	Frame	
STOCK SIZES					
FRSF2-300-FE	300 x 300				
FRSF2-450-FE	450 x 450				
FRSF2-600-FE	600 x 600	Laminated Maxilite Fire Rated Board	2 hour -/120/120	Flanged Edge (Architrave)	
CUSTOM SIZES	Any size up to				
FRSF2-Custom-FE	1000 x 1000				
STOCK SIZES					
FRSF2-300-WW	300 x 300				
FRSF2-450-WW	450 x 450				
FRSF2-600-WW	600 x 600	Laminated Maxilite Fire Rated Board	2 hour -/120/120	Wet Wall (Set bead to plaster in)	
CUSTOM SIZES FRSF2-Custom-WW	Any size up to 1000 x 1000				

Trafalgar Fire Rated Screw Fixed Access Panels must be installed into the wall, ceiling or service shaft in positions indicated on the architectural drawings, and in accordance with Trafalgar's installation instructions.

Screw Fixed Access Panels (FRSF)





4 HOUR FRSF PANELS

- For use in fire rated walls, ceilings and service shafts.
- Screw fixed using re-usable screw fixings.
- Added benefit of increased security.

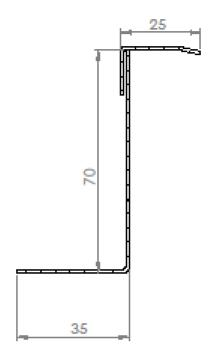
4 HOUR FIRE RATED SCREW FIXED ACCESS PANELS						
Code	Size (mm)	Panel	Fire Rating	Frame		
STOCK SIZES FRSF4-300-FE FRSF4-450-FE FRSF4-600-FE	300 x 300 450 x 450 600 x 600	Laminated Maxilite Fire Rated Board	4 hour -/240/120	Flanged Edge (Architrave)		
CUSTOM SIZES FRSF4-Custom-FE	Any size up to 1000 x 1000					
STOCK SIZES FRSF4-300-WW FRSF4-450-WW FRSF4-600-WW	300 x 300 450 x 450 600 x 600	Laminated Maxilite Fire Rated Board	4 hour -/240/120	Wet Wall (Set bead to plaster in)		
CUSTOM SIZES FRSF4-Custom-WW	Any size up to 1000 x 1000					

Trafalgar Fire Rated Screw Fixed Access Panels must be installed into the wall, ceiling or service shaft in positions indicated on the architectural drawings, and in accordance with Trafalgar's installation instructions.

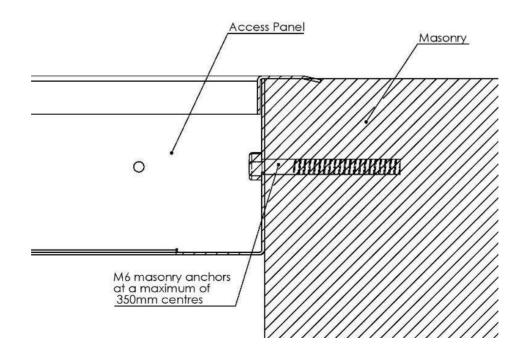
Screw Fixed Access Panels (FRSF)

Installation Instructions

FRSF – Profile Details



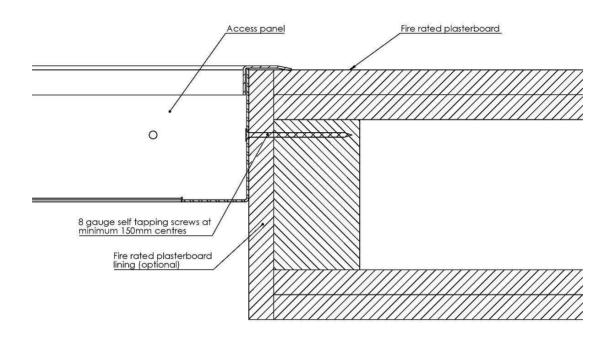
FRSF - Masonry Install



Screw Fixed Access Panels (FRSF)

Installation Instructions

FRSF - Plasterboard Install



Installation Instructions

- 1. Mark out and cut an opening in the fire rated wall or ceiling to suit the dimensions of the access panel (eg. 450 x 450), taking into account the position of existing joists. Note that for plasterboard installs, no fire rated plasterboard lining is required.
- 2. With the hatch of the access panel open, insert the panel into position and fix through the fixing holes in the frame into the surrounding framework, with fixings as detailed in the drawings above.
- 3. Once frame is in place insert the panel door and secure in place with fixing screws.

NOTE:

- The installation of a Trafalgar Fire Rated Service Shaft does not require fire rated sealant.
- Trafalgar Fire Rated Access Panels have been fire tested to the new and more stringent requirements of Australian Standard AS1530.4-2005.



taccess.com.au

Trafalgar has developed a range of installation videos to assist our customers. To view these step by step install videos please go to www.youtube.com and search for Trafalgar TV. Subscribe and you will be notified when new videos are uploaded.

Trafalgar reserves the right to change specifications without notice. Please check with your supplier at the time of order. The information contained in this brochure was correct at the time of print. E&OE. Published 01.09.15